
Lemonade

Your Ultimate **Moving Checklist**

How to prepare for a move, without the stress.



Before Your Move



Set your move-in date.

apartment. Make sure to measure all

Plan ahead, get organized

- Ask for time off from work.
- Take measurements of your new
- the doorways, plus the elevator or stairway. Set a budget for your move. Factor in the costs of movers,
- boxes and other packing materials, and moving insurance. Research moving companies, and get estimates.



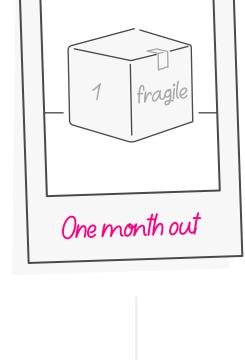
"keep," "sell," and "donate".

Sort through your stuff

Divide your stuff into three categories:

- Use a furniture calculator to determine the value of what you're selling.
- List the stuff you want to sell online, or host a garage sale.
- get a sense of what's coming with you.

Document everything you're keeping to



Notify the following parties of your new address: Your bank, the DMV, your

and update your info

Prepare to pack,

employer's HR department, your credit card company(ies), the post office, your

labeling each by:

to leave


Gather boxes.

- utilities providers. Get a new renters insurance policy for your new place. Gather your moving boxes,
 - 1) the room it's going in 2) a number. Start packing your least used items.

Begin packing, get ready

□ Confirm any move-in requirements with

your landlord (i.e., getting a renters



Take pictures of your fully assembled

Pack up your kitchen, being sure to wrap

insurance policy). and plugged in electronics to refer to

when reassembling.

up the breakables.

apartment.

- Begin packing your room, sans the absolute essentials. □ Pack up all the nonessentials in the rest of your apartment.
- Refill your prescriptions, and transfer them to a new pharmacy.

(if moving to a new neighborhood).

Cancel your local memberships

Sort out the small things

make a takeout strategy.

Backup your computer.

Finish up, clean up

Pack an 'essentials' box for the

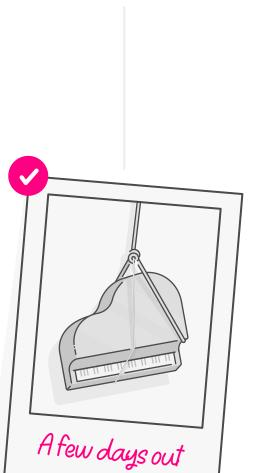
Pack up the rest of your stuff!

moving company.

Prepare a week of meals in advance, or

Reconfirm the arrangements with your

Schedule a cleaning service for your old

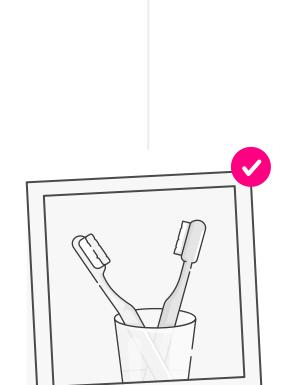


One week out

- first 24 hours of your move.
- Stop watering your plants so they're easier to transport.

Set aside cash to tip your movers.

Pack your smaller plants



Moving day

new digs!

During the Move

in boxes.

Double check everything, and say hello to your

- Take pics of your old place to prove it's in prime condition.
- Do a final walkthrough of your old place, making sure you have everything.

□ Walk around your new digs, verifying

- that your movers have delivered each box to the correct room. Verify that everything has arrived in
- Tip your movers!

one piece.

- Make your bed, and unpack your toiletries.
- Take pics of your new place to keep as a record.



www.lemonade.com/renters